

# How to Prevent Thermal Runaway in Li-Ion Batteries

"Deep Dive"

Presented by: William Sudah



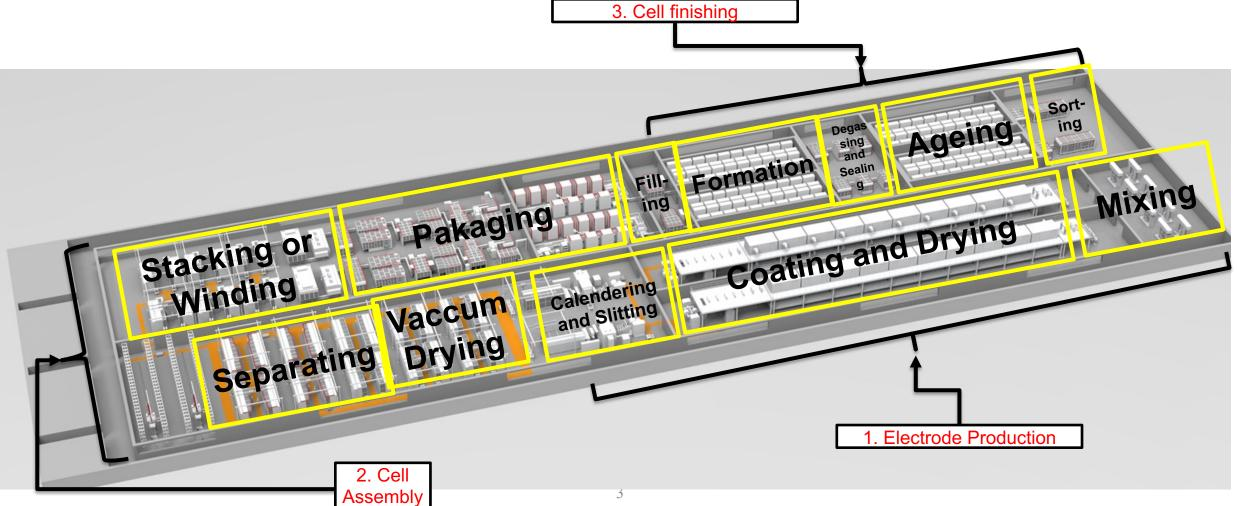
# **Lithium-Ion Applications**

- Energy Storage
- Data Centers
- Gigafactories
- EVs
- Battery Recycling Plants



#### **Preview**


#### Battery Cell Production for EV Manufacturers: The GIGA Factory



### **Formation**







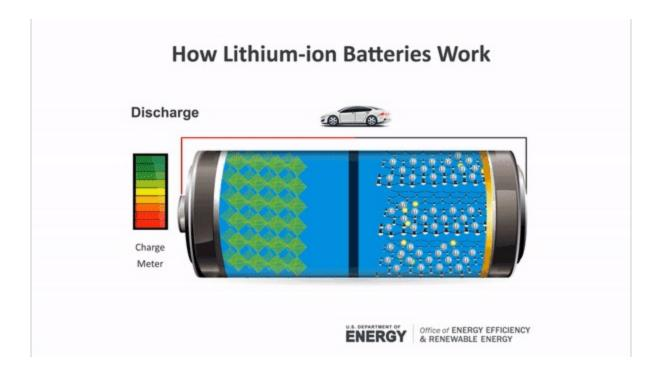


### AGENDA

- Understanding the 4-stages of Li-Ion battery failure
- Learn about the gases being released prior to TR and after TR
- Go over testing results, including UL and other 3<sup>rd</sup> party findings



### **How it Works**





# **Li-ion Battery Failure**

- Overcharging
- Battery misuse or abuse
- Exposed to high temperatures
- Manufacturing defects
- Short circuits caused by dendrites whiskers

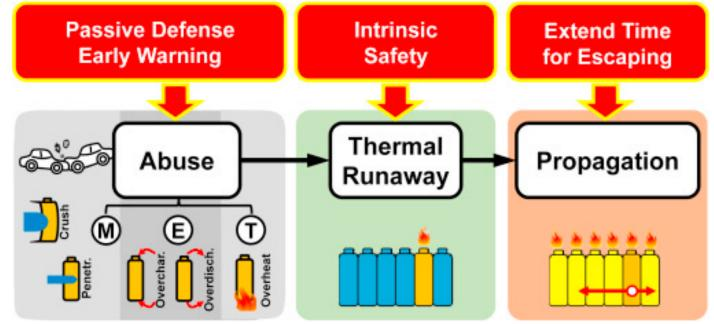


Image Source: <u>https://www.powerelectronictips.com/thermal-propagation-triggering-and-mitigation-in-medium-and-large-format-battery-modules/</u>





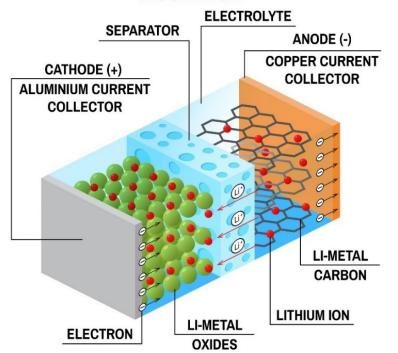


### Li-ion Battery Failure Thermal Runaway

- Overcharging creates a chemical reaction btw the electrolyte & the electrode. Changing electrolyte to gas.
- 2. Overheating heats up the electrolyte/chemicals inside causing a change in state from liquid to gas.
- 3. Exothermic reaction begins causing the separator to degrade.
- 4. When the separator is breached, it causes a short circuit
- 5. Thermal runaway occurs

**Thermal Runaway** occurs most often in a **battery** when the rate of internal **heat** generation exceeds the rate at which the **heat** can be expelled.

#### LITHIUM-ION BATTERY DISCHARGE






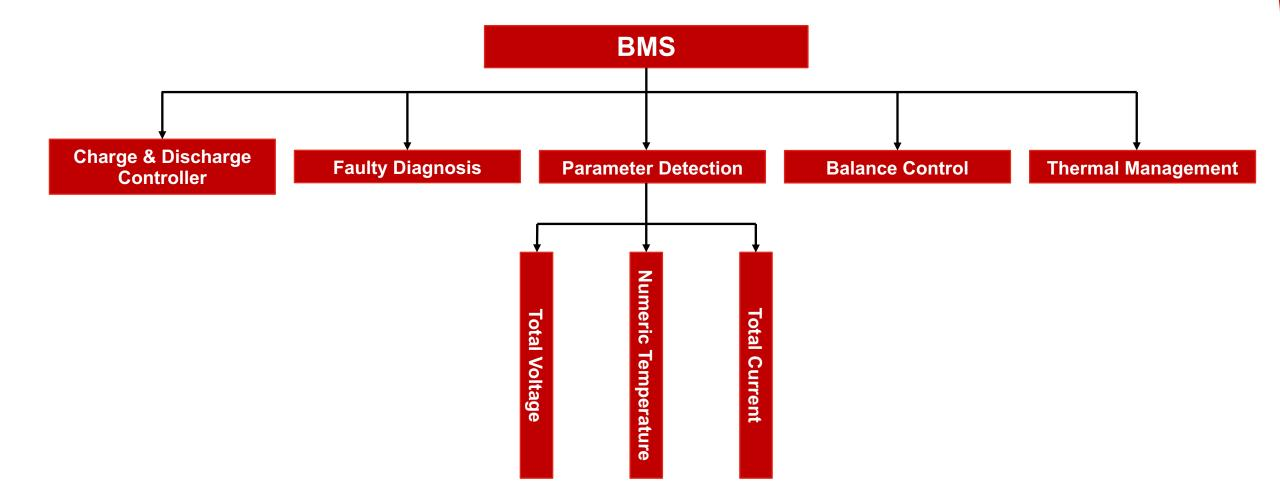
Image Source: https://www.livescience.com/50643-watchlithium-battery-explode.html



Image Source: https://lh3.googleusercontent.co m/proxy/SOOcR9bdaK2URnDBCQ MMZxMP\_4DH33DxiqBhqZcseAQ voKYeFuxFkZbrl1ZlGfz9FeyyfrKNliS YNbmjSsnqxFzPqqxPu5uwzpVVpn tl



# **Battery Management System**





# **Battery Explosions**

April 19th 2019

 Explosion at an Arizona Public Service facility in Surprise. The explosion occurred at the APS McMicken Energy Storage facility near Grand Avenue and Deer Valley Road in Surprise on Friday evening. The facility houses utility-sized batteries on the site used in the storage and distribution of solar energy. Eight firefighters were injured.

Starting from August 2017

- Fires at 23 energy storage installations in South Korea:
  - "...Battery manufacturers, system integrator companies and power conversion system companies are all at fault," Kim Junghoon, an electrical engineering professor at Hongik University who headed the investigative committee."
- Fire at 20MW UK battery storage plant in Liverpool There has been a fire at the Carnegie Road 20MW battery energy storage system (BESS) project in Liverpool, England, project owner Orsted has confirmed.





### **Battery Failure Stages**

#### Stage 1: Abuse Factor

 Thermal, Electrical or Mechanical abuse

#### Stage 2: Off-Gas Generation

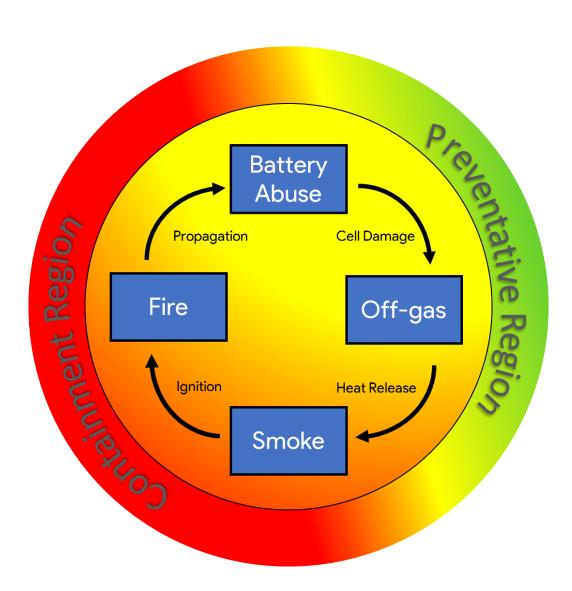
Golden Time

#### Stage 3: Smoke Generation

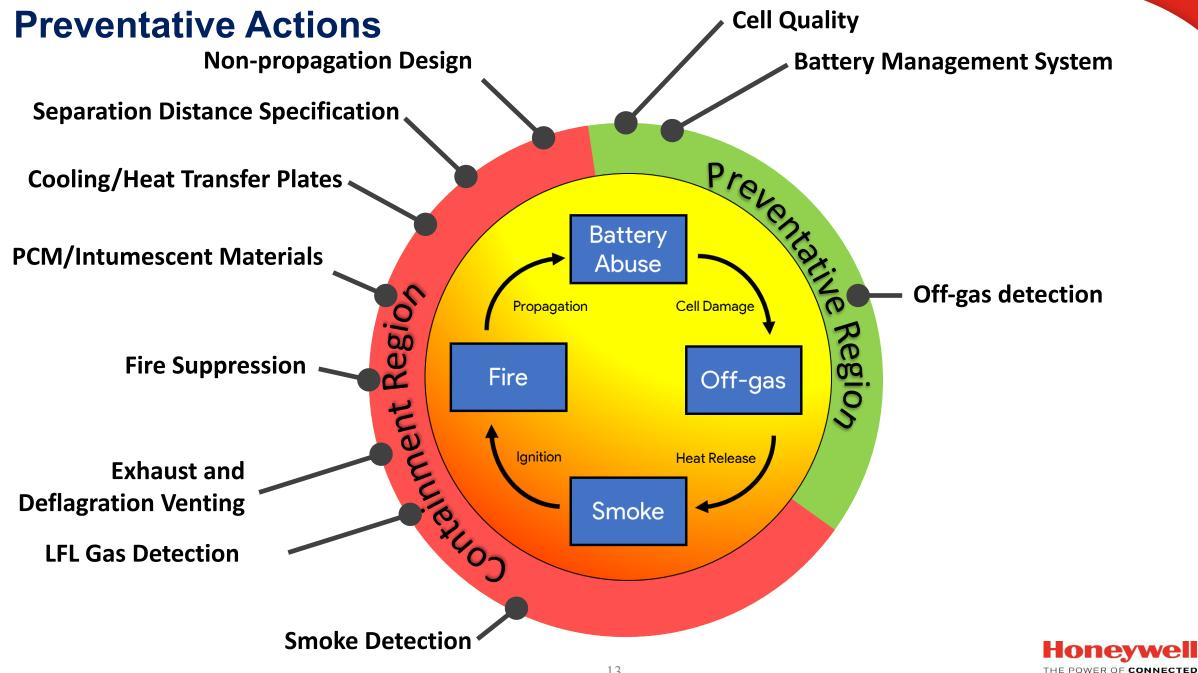
 Catastrophic failure is imminent

#### Stage 4: Fire Generation

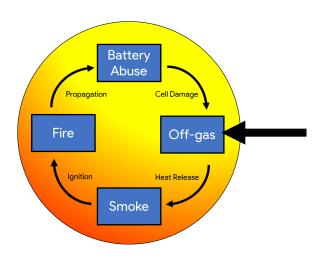
Propagation occurrence







### **Off Gas Video**



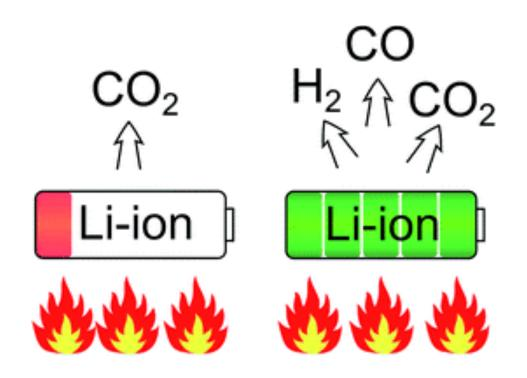




### Not all batteries are made equal

#### What gases do we monitor?

- Manufacturers are constantly improving lithium-ion. New and enhanced chemical combinations are introduced every six months or so. With such rapid progress, it is difficult to assess how well the revised battery will perform or what specific gases it will emit during a thermal runaway.
- To detect off-gases, we must be capable of detecting a blend of off-gases.



#### Image Source:

https://pubs.rsc.org/en/content/articlelanding/2015/ra/c5ra05897j#!divAbstract



### **Very Early Detection**



#### **Conventional Gas Detection will not work**



# UL 9540A Latest Test Report (April 12, 2021)

#### Takeaway from UL Fire Test Report:

- UL very clearly states that traditional detectors are not capable of detecting gas/smoke before TR
- H2, CO, LEL and smoke only alarm only after TR occurs

#### Fire Test 1: Page 51

- Venting at 23 minutes & 43 sec.
- TR at 26 minutes & 22 sec.
- Early Warning: 2 minutes & 39 sec.
- UL Findings: Smoke Observed at TR, 30 seconds later gas detectors reacted

#### Fire Test 2: Page 88

- Venting at 22 minutes & 30 sec.
- TR at 28 minutes & 9 sec.
- Early Warning: 5 minutes & 39 sec.
- UL Findings:
  - Smoke Observed at TR, within 30 seconds another cell went into TR
  - CO & combustible sensors reacted 30 seconds after second TR
  - (2) Smoke detectors reacted @ 53 & 55 seconds, respectively, after TR

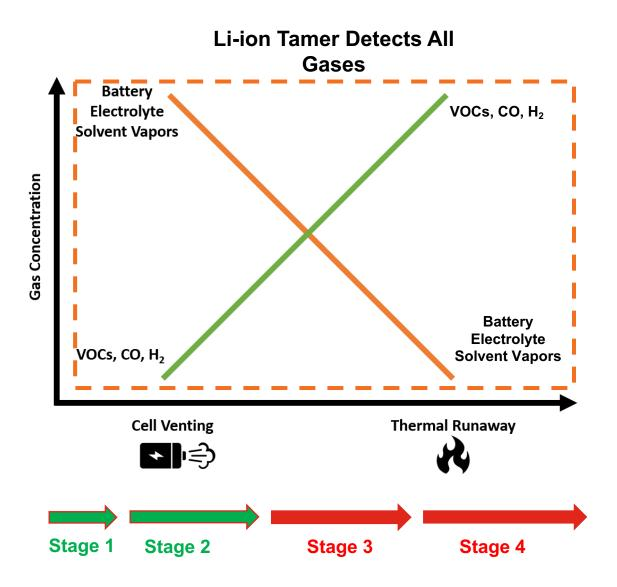
#### Fire Test 3: Page 139

- Venting at 21 minutes & 37sec.
- TR at 29 minutes & 53sec.
- Early Warning: 8 minutes & 16 seconds
- UL Findings:
  - All gas detectors alarmed 30 seconds after TR
  - Smoke detectors alarms 60 seconds after TR
  - Propagation occurred after 8 min & 49 seconds

Here is the full document: https://d1gi3fvbl0xj2a.cloudfront.net/files/2021-07/UL9540AInstallationDemo Report Final 4-12-21.pdf



# **Cell Venting vs Thermal Runaway**



#### 3<sup>rd</sup> Party Testing Data with GC-MS, FTIR

#### Stage 2

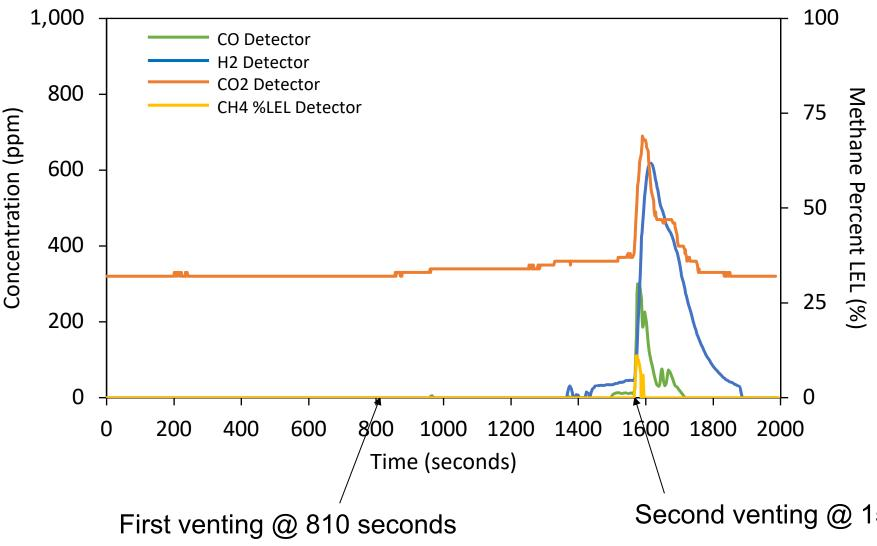
Cell venting gas composition: **45% Battery Electrolyte Solvent Vapors (DEC, DMC) <0.1% H**<sub>2</sub> **0% CO** 55% Rest (water vapor, CO<sub>2</sub>, etc)

#### Stage 3 & 4

Thermal runaway gas composition: **5% Battery Electrolyte Solvent Vapors (DEC, DMC) 15% H**<sub>2</sub> **32% CO 15% tVOC (Propane, Butane, Ethane, Methane, etc) 33%** Rest (water vapor, CO<sub>2</sub>, etc)



### **Conventional Gas Detector Response**



**CO Monitor** 

Peak response: 300 PPM First venting response: No Second venting response: Yes

#### H<sub>2</sub> Monitor

Peak response: 600 PPM First venting response: No Second venting response: Yes

#### **CO<sub>2</sub> Monitor**

Peak response: 670 PPM (320 PPM ambient) First venting response: No Second venting response: Yes

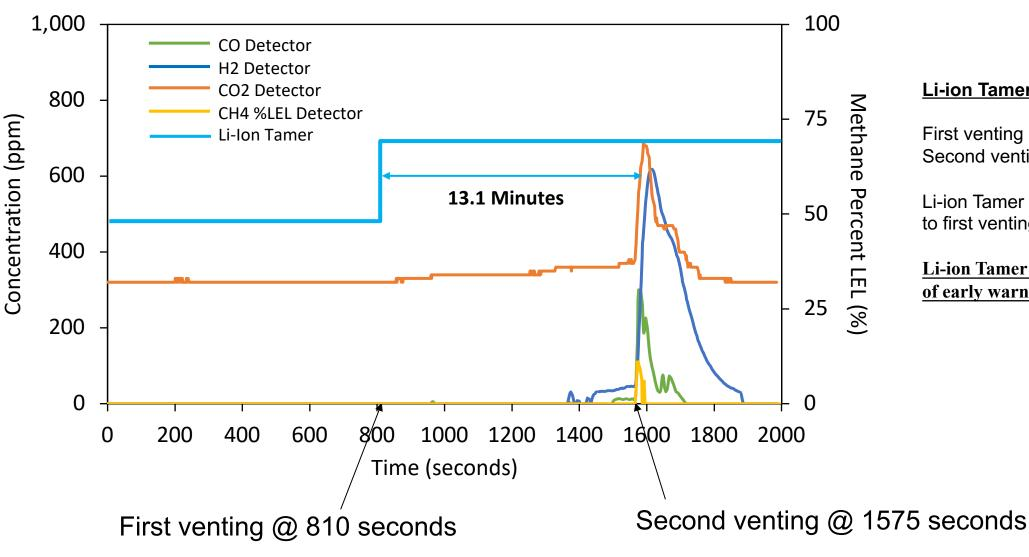
#### **CH**₄ Monitor

Peak response: 10% LEL First venting response: No Second venting response: Yes

Second venting @ 1575 seconds



### **Off-Gas Detector Response**



#### Li-ion Tamer response

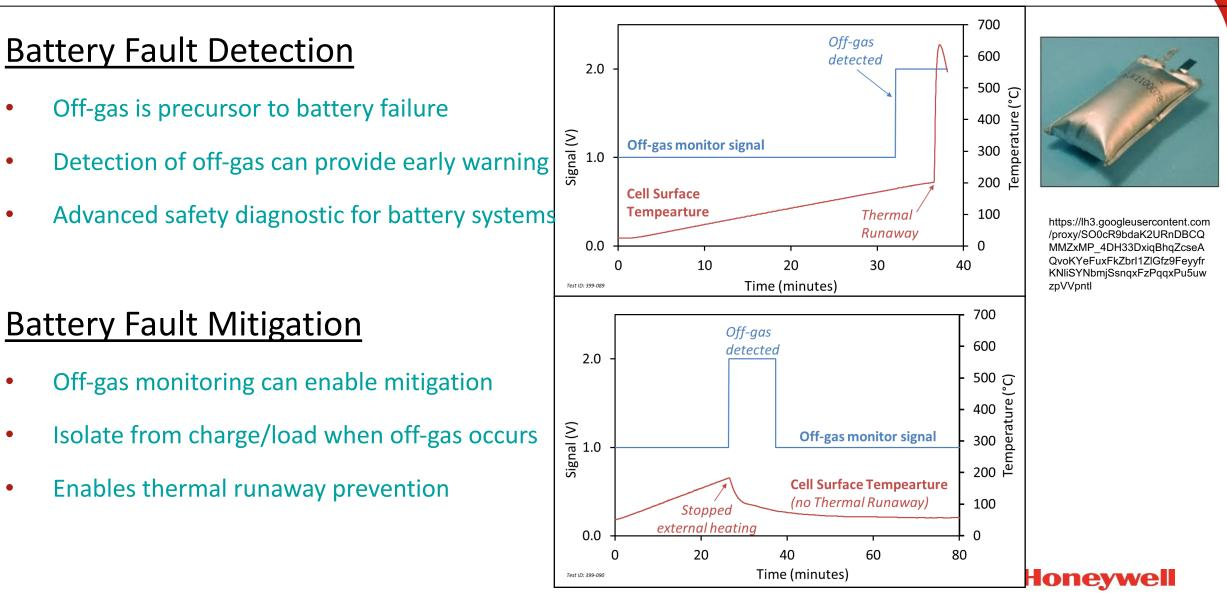
First venting response: Yes Second venting (TR) response: Yes

Li-ion Tamer responds immediately to first venting

Li-ion Tamer provides 13.1 minutes of early warning!

Honeywell

# **Battery Failure (overheat)**

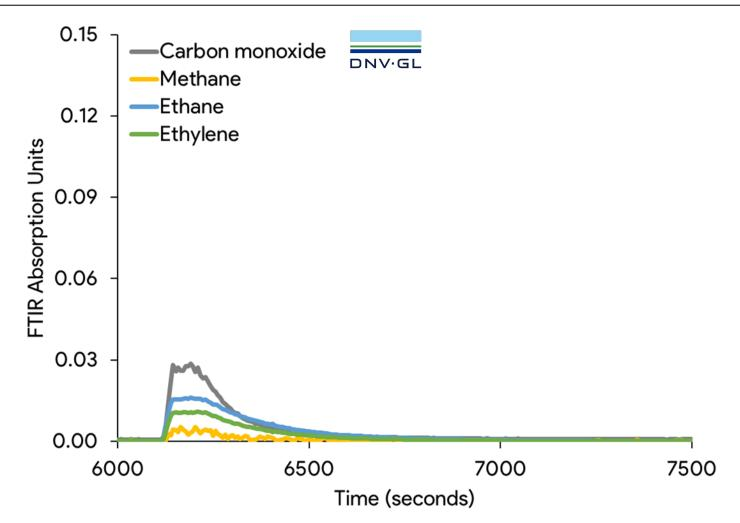


THE POWER OF CONNECTED

# **Battery Failure (overcharge & mitigation)**

#### Test #2 conditions

- Third-party data (DNV-GL)
- 100% SOC, constrained
- Overcharged at 50A (0.8C)
- 63 Ah Pouch Cell Type
- Charge is stopped at Li-ion Tamer indication





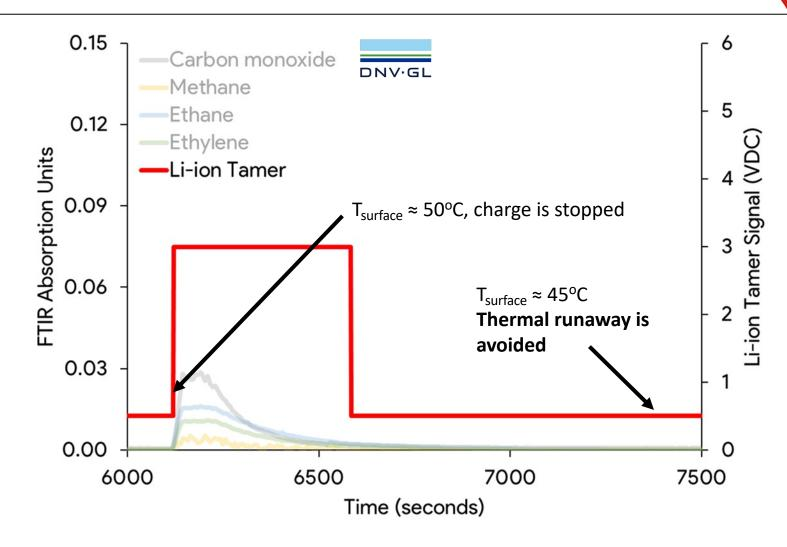
# **Battery Failure (overcharge & mitigation)**

#### Test #2 conditions

- Third-party data (DNV-GL)
- 100% SOC, constrained
- Overcharged at 50A (0.8C)
- 63 Ah Pouch Cell Type
- Charge is stopped at Li-ion Tamer indication

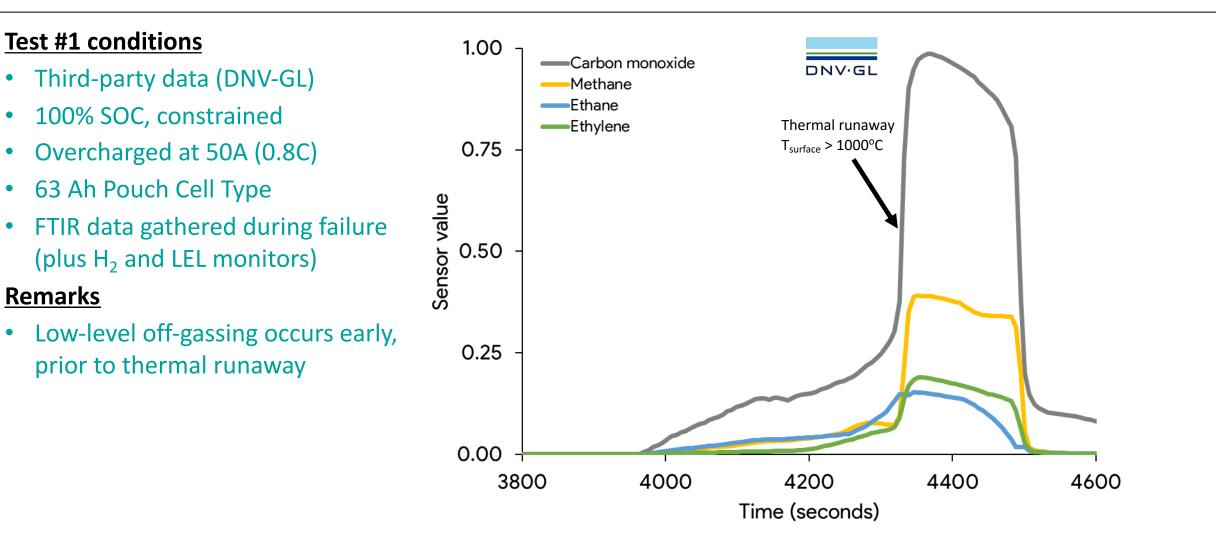
#### <u>Remarks</u>

- Li-ion Tamer correlates to first FTIR off-gas signatures
- Thermal runaway of cell is avoided by removing charge at Li-ion Tamer



indication

# **Battery Failure (overheating)**



# **Battery Failure (overheating)**

#### **Test #1 conditions** 1.00 Carbon monoxide DNV.GL Third-party data (DNV-GL) Methane 100% SOC, constrained Ethane Thermal runaway Ethvlene Overcharged at 50A (0.8C) $T_{surface} > 1000^{\circ}C$ 0.75 Hydrogen chloride Hydrogen fluoride 63 Ah Pouch Cell Type -Hydrogen Sensor value FTIR data gathered during failure Lower Explosive Limit (LEL) (plus H<sub>2</sub> and LEL monitors) 0.50 **Remarks** Low-level off-gassing occurs early, prior to thermal runaway 0.25 H<sub>2</sub>, HCl, and HF generated during thermal runaway LEL monitor does not alarm 0.00 3800 4000 4200 4400 4600 Time (seconds)

Honeywell THE POWER OF CONNECTED

•

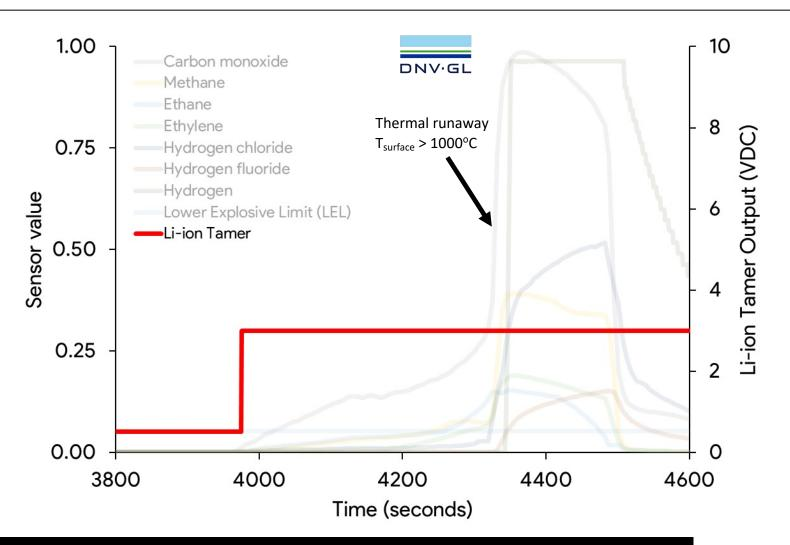
# **Battery Failure (overheating)**

#### Test #1 conditions

- Third-party data (DNV-GL)
- 100% SOC, constrained
- Overcharged at 50A (0.8C)
- 63 Ah Pouch Cell Type
- FTIR data gathered during failure (plus H<sub>2</sub> and LEL monitors)

#### <u>Remarks</u>

- Low-level off-gassing occurs early, prior to thermal runaway
- H<sub>2</sub>, HCl, and HF generated during thermal runaway
- LEL monitor does not alarm
- Li-ion Tamer correlates to first FTIR off-gas signatures



Honeywell

THE POWER OF CONNECTED

#### Li-ion Tamer provides 6.4 minutes of early warning prior to thermal runaway

# The DNV GL Report


#### Norwegian ship classification organization

- Released a report, outlining new rules for improving ship battery safety.
- The report analyses the risk of explosion and fire in battery installations on ships and the efficiency of fire extinguishing systems in case of a fire due to battery. Jan 8, 2020

Summarizing their conclusions:

"...LEL sensors and voltage do not provide a mechanism for early warning. In comparison, the electrolyte vapor sensor indicates only seconds after off-gassing occurs. In addition, testing was performed where a cell was being overcharged and charging stopped when off-gas was released as indicated by the Li-Ion Tamer sensor. The cell temperatures ceased to increase, and off-gassing started to decline until the cell was considered stable. Thus, demonstrating it is feasible to 'pull back' a cell after it has begun off-gassing but before thermal runaway occurs. Meaning early detection, coupled with correct system shutdown measures is an important safety barrier."







### **IFC Codes Chapter 12: Energy systems**

COMPLIANCE REQUIRED <sup>b</sup>		BATTERY TECHNOLOGY					
Feature	Section	Lead-acid	Ni-Cd and Ni-MH	Lithium-ion	Flow	OTHER ESS AND DATTERT TECHNOLOGIES"	CAFACITOR ESS"
Exhaust ventilation	1207.6.1	Yes	Yes	No	Yes	Yes	Yes
Explosion control	1207.6.3	Yes <sup>a</sup>	Yes <sup>a</sup>	Yes	No	Yes	Yes
Safety caps	1207.6.4	Yes	Yes	No	No	Yes	Yes
Spill control and neutralization	1207.6.2	Yes <sup>c</sup>	Yes <sup>c</sup>	No	Yes	Yes	Yes
Thermal runaway	1207.6.5	Yes <sup>d</sup>	Yes	Yes <sup>e</sup>	No	Yes <sup>e</sup>	Yes

#### TABLE 1207.6 ELECTROCHEMICAL ESS TECHNOLOGY-SPECIFIC REQUIREMENTS

a. Not required for lead-acid and nickel-cadmium batteries at facilities under the exclusive control of communications utilities that comply with NFPA 76 and operate at less than 50 VAC and 60 VDC.

b. Protection shall be provided unless documentation acceptable to the fire code official is provided in accordance with Section 104.8.2 that provides justification why the protection is not necessary based on the technology used.

c. Applicable to vented-type (i.e., flooded) nickel-cadmium and lead-acid batteries.

d. Not required for vented-type (i.e., flooded) lead-acid batteries.

e. The thermal runaway protection is permitted to be part of a battery management system that has been evaluated with the battery as part of the evaluation to UL 1973.

#### 1207.6.5 Thermal Runaway

 Where required by Table 1207.6 or elsewhere in this code, batteries and other ESS shall be provided with a listed device or other approved method to prevent, detect and minimize impact of thermal runaway. (1<sup>st</sup> venting)

### City of Austin, TX and State of CT - New IFC Code Chapter 12

• Edit Footnote e:

The thermal runaway protection is permitted to be part of a battery management system that has been evaluated with the battery as part of the evaluation to UL 1973

**1207.6.6.** The thermal runaway detector shall activate upon detection of gas vapors produced by liquid electrolyte in a lithium-ion cell at the start of a battery venting event. Upon detection of gas vapors, the detection system shall shutdown the affected ESS rack and transmit a supervisory fire alarm signal. Detection of a thermal runaway event shall activate the mechanical ventilation when it is provided as method of explosion control.

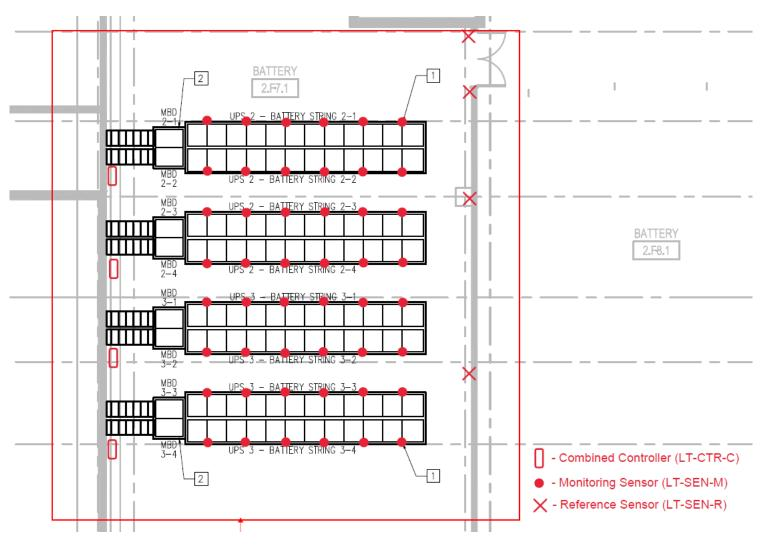




# **Design Examples**

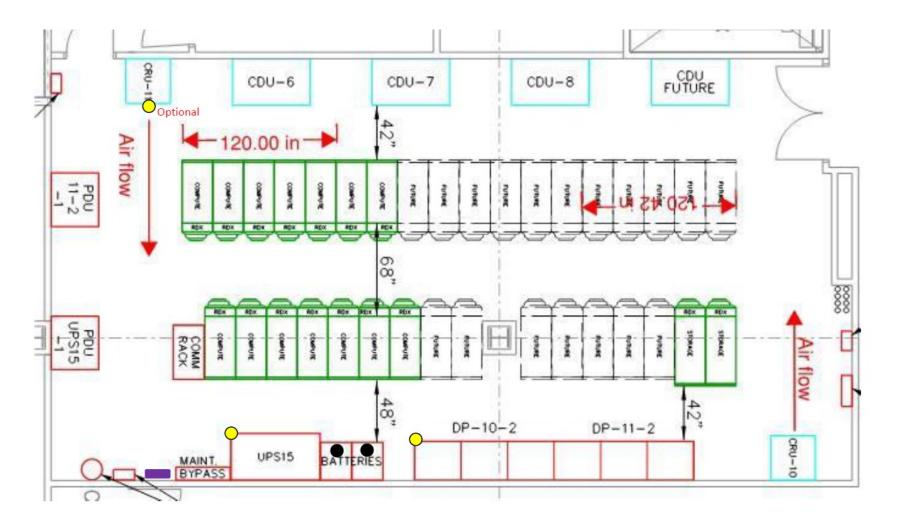


### **Design Options**





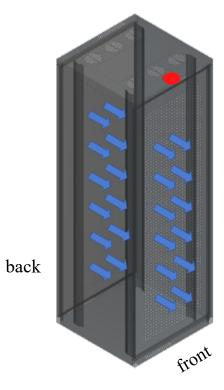
### **Design Options**





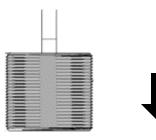
# **Monitoring Sensor Placement**

- Monitoring sensors are placed near or on the battery rack to detect off-gas from rack.
- Locate near vent outlets on the exhaust side of the cooling air.
- Airflow is not required for sensor operation.
- Four examples of these air flow patterns are covered below.

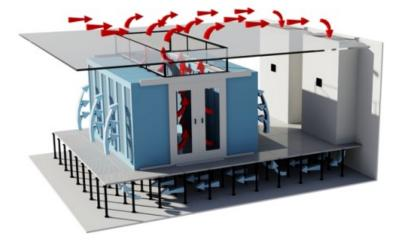


#### Example #1

Type: air in the back of the rack and out the front Sensor placement: top front of the rack Sensor orientation: sensing face pointing down



Sensing face pointing down





#### **Review**

What are the three takeaways:

- The limits of Lithium-ion batteries.
- Understanding four stages of failure: Abuse, Electrolyte vapor, Smoke & Fire
- Off Gas monitoring can prevent thermal runaway and avoid fire & smoke mitigation



**Golden Stage** 

# Thank you for Attending!

#### **Technical Support**

William Sudah Tel: 786-299-2173 Email: William.Sudah@Honeywell.com Greg Kaufman Tel: 860.936.0583 Email: Greg.Kaufman@Honeywell.com

#### **Industry Affairs**

Scott Lang Tel: (630) 715-7206 Email: Scott.Lang@honeywell.com

Richard Roberts Tel: 630-338-7025 Email: Richard.Roberts@systemsensor.com

